

ENVIRONMENTAL PRODUCT DECLARATION

EN

Programme: The International EPD[®] System www.environdec.com

> Programme operator: EPD International AB

EPD registration number: S-P-07868

Publication date: 23-12-2022

Valid until: 23-12-2027

An EPD should provide current information and may be updated if conditions change. The stated validity is therefore subject to the continued registration and publication at www.environdec.com

In accordance with ISO 14025 and EN 15804:2012+A2:2019 for: **HOT ROLLED STEEL PLATE**

From: Marcegaglia Plates S.p.A.











Environmental **Product Declaration**

Hot rolled steel plate

General information

Programme information Company information Product information LCA information

Other informations:

Description of the main activities

Additional information

Environmental information

Potentiall environmental impacts Resource use Waste production

Additional information

Heavy Plate "Reworked" Heavy Plate

References

5 Block diagram of the sheet metal production process 6 6 Plant map 7

5

10

12

EPD

8

9

10 Allocation rules 11

12

12	Output flows	13
13	Heavy Plate	14
13	"Reworked" Heavy Plate	15

17	Sustainability	17
17	Management system	17

18

17





General information

PROGRAMME INFORMATIO

Programme:	The International
Address:	EPD International Box 210 60 SE-100 31 Stockho Sweden
Website:	www.environdec.
E-mail:	info@environdec

CEN standard EN 15804 serves as the Core Product Category Rules (PCR)

Product Category Rules (PCR): Construction products, 2019:14, version 1.11, UN CPC 4123, valid until 31-03-2023

PCR review was conducted by: The Technical Committee of the International EPD® System. Review chair: Claudia A. Peña Contact via the Secretariat www.environdec.com/contact

14025:2010, via:

 \boxtimes EPD verification by individual verifier

Third-party verifier: Guido Croce

Approved by: International EPD® System Technical Committee, supported by the Secretariat

Procedure for follow-up of data during EPD validity involves third party verifier: ⊠Si □No

The EPD owner has the sole ownership, liability, and responsibility for the EPD. EPDs within the same product category but from different programmes may not be comparable.

EPDs of construction products may not be comparable if they do not comply with UNI EN 15804. For further information about comparability, see EN 15804 and ISO 14025.

Hot rolled steel plate



ON	u	1.5
nal EPD® System		1.1
nal AB		
kholm		
ec.com		
ec.com		

EPD

Independent third-party verification of the declaration and data, according to ISO

COMPANY INFORMATION

Owner of the EPD:

Marcegaglia Plates S.p.A. lamieretreno@marcegaglia.com

Contact:

To obtain more information about this product declaration and / or its configurations, the following references are available:

Mail: info@marcegaglia.com

Tel.: +39 0376 6851

Description of the organisation:

Marcegaglia Plates S.p.A, located in San Giorgio di Nogaro, operates in the hot rolling sector and produces heavy plates using a quarto rolling mill. The production process is powered by a single raw material, a semi-finished steel product called slab which, thanks to integrated logistics, first arrives by ship or train and is then transported by truck to the factory.

Thanks to the versatility of the various production lines present, it is possible to obtain a multiple range of products, also upon customer request, by means of subsequent processing of the train plate. Products can be made with different dimensions, thermal resistance or surface finish.

Product-related or management system-related certifications:

- Quality management system compliant with the requirements of the standard UNI EN ISO 9001:2015 (certificate n° 16499/07/S - valid until 19/06/2025);
- Environmental management system compliant with the requirements of the standard UNI EN ISO 14001:2015 (certificate n° EMS-262/S - valid until 25/07/2025);
- Health and safety management system compliant with the requirements of the standard UNI ISO 45001:2018 (certificate n° OHS-260 - valid until 25/09/2025);
- Energy management system compliant with the requirements of the standard UNI CEI EN ISO 50001:2018 (certificate n° EnergyMS-136 - valid until 23/11/2023):
- Social responsibility management system compliant with the requirements of the standard SA 8000:2014 (certificate n° SA-2040 - valid until 07/04/2025).

Name and location of production site(s):

• Plant located in Enrico Fermi street, 33 - San Giorgio di Nogaro (UD).

LCA INFORMATION

Functional unit:

Modules C1-C4 consider the uninstallation, transport, The functional unit of the system considered is 1 tonne sorting and disposal of components deriving from the end-of-life operations of road barriers. These operations of product. are not directly controllable by the company: in this Reference service life - RSL: regard, literature data relating to the construction sector For the products under study it is not possible to quantify are therefore used. It is considered:

the exact useful life as much also depends on their future use. However, it is emphasized that even when the deadline is reached, the product can be recycled and reused again to generate other raw materials.

Time representativeness:

The data used are representative of the year 2021.

Database(s) and LCA software used:

Ecoinvent database v.3.8, November 2021 / Software

Module D considers the recovery and recycling potential of steel deriving from end-of-life processes: the calculation of the environmental benefits deriving from the recovery of steel is based on the indications provided by the document "Product Category Rules for Type III environmental product declaration of construction products to EN 15804: 2012 - Par. 6.3.4.6. Benefits and loads beyond the product system boundary, information Module D ".

used SimaPro rel. 9.3.0.3. Description of the system boundaries: The study is "Cradle to gate with modules C1 - C4 and module D (A1 - A3 + C + D)" (reference: PCR 2019: 14 vers. 1.11 valid until 31-03-2023). Modules A1-A3 include material procurement processes (raw and auxiliary materials) as well as manufacturing processes.

PRODUCT INFORMATION

Product name: Hot rolled steel plate

Product identification:

Hot rolled steel plate

Product description:

The production cycle begins with the arrival of the slabs (raw material) at the company. The raw material is delivered to the rolling mill after undergoing an initial oxy-cutting process (slab cuts). The loading phase of the slabs consists in feeding the reheating furnace by means of a bridge crane equipped with an electromagnet.

The kiln is a three-way "push" type with vaulted burners (the temperature inside the kiln reaches a heat of about 1250°C); the slabs travel the route in about six hours, to reach the optimum temperature for lamination At the exit of the furnace, descaling is carried out in order to remove the scale formed by oxidation during the heating of the iron and steel product.

Subsequently, the slab is subjected to rolling by making it make a series of passages between a pair of cylinders, until the moment in which the desired thickness is obtained, then the sheet is transferred through the roller conveyor for cutting to size

Different reworkings can then be applied: trimming, milling, shot blasting with flattening, normalization heat treatment.

From the company website it is possible to consult the product catalogs within which the technical characteristics of the same are described in detail.

UN CPC CODE:

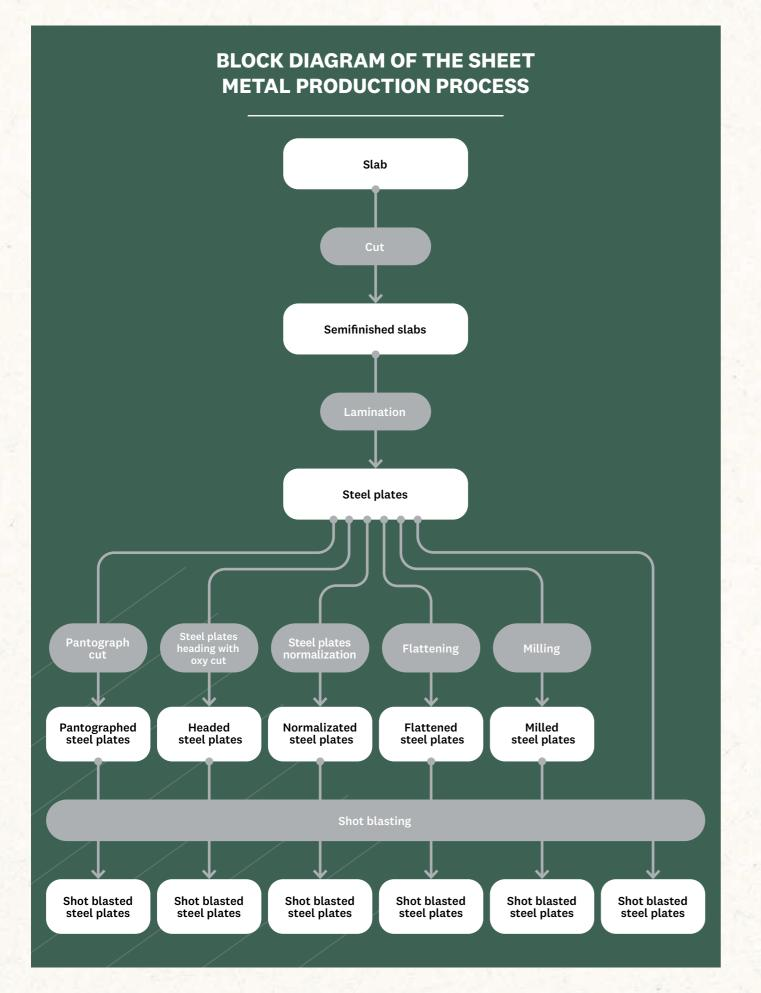
UN CPC 4123 Flat-rolled products of steel, further worked than hot-rolled or cold-rolled.

Geographical scope:

Worldwide

- an average consumption of diesel fuel equivalent to 239 MJ as well as 28 kWh of electricity for each ton of demolished material;
- \circ an average distance of 80 km to transport the material to the recovery center;
- the same energy consumption already mentioned for the demolition activity also for the waste treatment activity.







Environmental **Product Declaration** Hot rolled steel plate

EPD

Other informations:

DESCRIPTION OF THE MAIN ACTIVITIES

The Marcegaglia Plates rolling process begins with the **Cutting and flattening** marking of the slabs (for full product traceability) and continues with their cutting and preheating. The fourth rolling plant processes approximately 400.000 tons/year of heavy plates which partly supply the service centre, and partly are subject to normalization during processing - with temperature control - if not normalization in the furnace for specific applications.

The production cycle begins with the arrival at the company of the steel slabs transported by road and delivered to the factory. The raw materials consist of:

Slabs arriving from third party companies

In detail, the processing cycle takes place through the phases described below:

Slab cutting

the raw material arrives at the rolling mill after undergoing an initial oxy-cutting process (slab cuts). The slabs, in order to obtain dimensions compatible with the subsequent rolling phase, are transferred from the storage area to the cutting line. The oxy-cutting takes place on a line by means of two stations with four torches, fed with oxygen and methane. There is also a slab preheating station before oxyfuel cutting to bring the cutting area to 300°C.

Heating furnace

The loading phase of the slabs consists in feeding the heating form by means of a bridge crane equipped with an electromagnet. It is a three-way pusher furnace with vaulted burners.

The slabs positioned on the loading surface of the furnace are moved by special pushers which insert them into the furnace so that in correspondence with a slab leaving the furnace, there is one entering.

The temperature inside the furnace reaches a value of about 1250°C; the slabs travel the journey in about six hours, to reach the optimum temperature for lamination.

At the exit of the furnace, a chute conveys the slabs onto the roller conveyor of the rolling mill; from the pulpit, positioned above the rolling mill, the operators start the cycle which initially involves descaling in order to remove the scale formed by oxidation during the heating of the iron and steel product. This process is performed by spraying a high pressure jet of water on the surface of the slab itself, causing the detachment of the surface layer of incandescent material.

Ouarto rolling mill

Once the descaling has taken place, the slab is subjected to rolling (of the reversible type IV 2 shoulder rollers 2 shoulder rollers) making it go through a series of passages between a pair of cylinders controlled from the pulpit.

With each pass, the distance between the cylinders decreases and the slab reduces in thickness and increases in length and width, until the desired thickness is obtained.

Once the lamination has been completed and the desired sheet thickness has been reached, the sheet is transferred through the roller conveyor to the guillotine cutter where the operator in charge proceeds to cut the sheet metal to size, from here the pieces are transferred, again via roller conveyor, to the station flattening process where the sheet passes through rollers which give it the final flatness appearance, partially spreading the deformations and tensions inherent in the material generated by the dragging of the lamination.

Discharging

After flattening, the plates pass over a plate with mobile side members where they undergo cooling in the ambient air before being picked up with special devices equipped with electromagnets for transport and storage in the warehouse.

The plates obtained are made recognizable by entering the identification data; they are then deposited in the warehouse, ready for delivery to customers or to be subjected to possible cutting, milling, shot blasting or subsequent flattening.

Service centre

The cut, intended as head-to-tail cut or trimming, is carried out using pantographs. In the plant there are 5 pantographs with "oxy-cutting" technology and n. I pantograph with "plasma cutting" technology. The "oxy-cutting" system uses torches mounted on mobile supports powered by oxygen and methane while the "plasma cutting" system uses mobile supports powered by compressed air and electricity. Both types of pantograph reduce the sheet metal to marketable dimensions based on customer needs. The pantographs consist of a fixed pallet and a mobile cutting carriage on which the torches are mounted.

The positioning of the cutting torches and the advancement of the carriage are controlled by numerical control, whose console, located on the edge of the line, is integral with the carriage.

Milling is performed to remove surface layers of metal until the required dimensional characteristics are reached. The milling machine consists of a mobile bench on which the plates are positioned and fixed and of two milling heads which work the lateral edges of the same.

Shot blasting with in-line flattening is a surface treatment of steel which allows the mechanical removal of iron oxides by throwing manganese steel spheres against the surface being processed to prepare the surface of the sheet metal for subsequent treatments or surface machining. The sheet metal flattening is also performed in line: this process consists of a series of opposing rollers through which the sheet metal is passed. These rollers are controlled from the control pulpit, which offers a good view of the work area.

The machine, in its entirety, is preceded and followed by a roller path which feeds the sheets being processed and is in line with a leveler so that the sheet is leveled after processing.

Normalization

The finished products are then stored in special areas. concluding with the handling of the products that leave Normalization is a heat treatment which consists in the factory, it is reported that the most used means of heating the pieces coming from the rolling plant to a certain temperature in order to obtain a chemical. transport is represented by vehicles that leave daily. structural and mechanical balance of the material. The which reach the final destination or transport the product loading phase takes place via a roller way. Inside the up to the nearby logistic point for subsequent transport heating chamber, the plates undergo heating that varies by train or ship.

ALLOCATION RULES

An allocation was made on a mass basis for energy consumption, water discharges, atmospheric emissions and waste.

Modules declared, geographical scope, share of specific data (in GWP-GHG indicator) and data variation:

	A1-/	A3 Proc stage	luct	Constr pro	-A5 ruction cess age		1	B1-B	7 Use s	tage	1		C1-C	4 End	of life s	tage	D Benefits and loads beyond the system boundary
	Raw material supply	Transport	Manufacturing	Transport	Construction installation	Use	Maintenance	Repair	Replacement	Refurbishment	Operational energy use	Operational water use	De-construction demolition	Transport	Waste processing	Disposal	Reuse-Recovery-Recycling- potential
Module	A1	A2	A3	A4	A5	B1	B2	В3	B4	B5	B6	B7	C1	C2	C3	C4	D
Modules declared	x	x	x	ND	ND	ND	ND	ND	ND	ND	ND	ND	x	x	x	х	х
Geography	GLO	GLO	ІТ		-	-							GLO	GLO	GLO	GLO	ІТ
Specific data		> 90%			-	-							-	-	-	-	-
Variations- product	No	ot releva	ant		-	-			-				-	-	-	-	-
Variaition- site	No	ot releva	ant	-	-	-								2	-	-	-

X = Module considered ND = Module not declared GLO = Global IT = Italy

from about 800°C to about 950°C depending on the type of steel treated. Once out of the furnace, the plates are then cooled to room temperature.

Raw material storage and shipping



Additional information

The materials used for the packaging of the final products consist of plastic and / or metal straps, wooden saddles and polyester bands. The quantities of these packaging compared to one ton of final product identify a value of less than 1%.

The products do not contain hazardous substances from the SVHC Candidate List for Authorization in quantities greater than 0,1%.

Environmental information

The environmental performance indicators refer to 1 tonne of tube product.

POTENTIALL ENVIRONMENTAL IMPACTS

Impact category	Abb.	Unit
Climate change - total	GWP - t	kg CO₂ eq
Ozone depletion	ODP	kg CFC11 eq
Climate change - Fossil	GWP - fossil	kg CO₂ eq
Climate change - Biogenic	GWP - biogenic	kg CO₂ eq
Climate change - Land use and LU change	GWP - luluc	kg CO₂ eq
Climate change – Greenhouse Gases	GWP - GHG	kg CO₂ eq
Photochemical ozone formation	РОСР	kg NMVOC eq
Acidification of land and water	AP	mol H+ eq
	EP - freshwater	kg P eq
Eutrophication	EP - marine	kg N eq
	EP - terrestrial	mol N eq
Water use	WDP	m³ depriv.
Resource use, fossils	ADP - F	MJ
Resource use, minerals and metals	ADP - MM	kg Sb eq

RESOURCE USE

Impact category

Use of renewable primary energy excluding renewable primary energy resources used as raw materials

Use of renewable primary energy resources used as raw materials

Total use of renewable primary energy resources (primary energy and primary energy resources used as raw materials)

Use of non-renewable primary energy excluding nonrenewable primary energy resources used as raw materials

Use of non-renewable primary energy resources used as raw materials

Total use of non-renewable primary energy resources (primary energy and primary energy resources used as raw materials)

Use of secondary material

Use of renewable secondary fuels

Use of non-renewable secondary fuels

Use of net fresh water

WASTE PRODUCTION

Impact category

Hazardous waste disposed

Non-hazardous waste disposed

Radioactive waste disposed

OUTPUT FLOWS

Impact category	
Reuse	1.475
Materials for recycling	- 192 - I
Materials for energy recovery	
Exported energy-electricity	
Even arted an argue the read an argue	

Exported energy-thermal energy

Abb.	Unit
PERE	MJ
PERM	MJ
PERT	MJ
PENRE	MJ
PENRM	MJ
PENRT	MJ
SM	kg
RSF	MJ
NRSF	MJ
FW	m³

Abb.	Unit
HW	kg
NHW	kg
RW	kg

Unit
kg
kg
kg
MJ
MJ

HEAVY PLATE


Abb.	U.d.m.	A1-A3	C1+C4	D
GWP - t	kg CO₂ eq	2,049E+03	4,313E+01	-6,927E+02
GWP - fossil	kg CO₂ eq	2,047E+03	4,311E+01	-6,907E+02
GWP - biogenic	kg CO₂ eq	1,185E+00	1,175E-02	-1,279E+00
GWP - luluc	kg CO₂ eq	1,161E+00	6,331E-03	-5,433E-01
GWP - GHG	kg CO₂ eq	1,979E+03	4,260E+01	-6,673E+02
ODP	kg CFC-11 eq	1,185E-04	8,528E-06	-3,350E-05
РОСР	kg NMVOC eq	9,138E+00	3,672E-01	-3,070E+00
AP	mol H+ eq	9,319E+00	3,156E-01	-3,104E+00
EP - freshwater	kg P eq	9,986E-01	3,400E-03	-3,232E-01
EP - marine	kg N eq	2,182E+00	1,200E-01	-7,429E-01
EP - terrestrial	mol N eq	2,117E+01	1,312E+00	-7,051E+00
WDP	m³ depriv.	5,195E+02	2,788E+00	-1,707E+02
ADP - F	MJ	2,244E+04	6,271E+02	-7,191E+03
ADP - MM	kg Sb eq	2,493E-02	4,094E-05	-8,817E-03
PERE	MJ	2,29E+03	3,09E+01	-8,14E+02
PERM	MJ	0,00E+00	0,00E+00	0,00E+00
PERT	MJ	2,29E+03	3,09E+01	-8,14E+02
PENRE	MJ	2,69E+04	6,22E+02	-8,81E+03
PENRM	MJ	0,00E+00	0,00E+00	0,00E+00
PENRT	MJ	2,69E+04	6,22E+02	-8,81E+03
SM	kg	4,27E+02	1,32E-01	-1,27E+02
RSF	MJ	0,00E+00	0,00E+00	0,00E+00
NRSF	MJ	0,00E+00	0,00E+00	0,00E+00
FW	m³	1,80E+01	1,05E-01	-7,96E+00
HW	kg	1,217E+02	2,57E-01	-3,98E+01
NHW	kg	7,512E+02	1,25E+00	-2,80E+02
RW	kg	6,374E-01	3,93E-02	-2,19E-01
REUSE	kg	0,00E+00	0,00E+00	0,00E+00
RECYCLE	kg	5,08E+00	2,18E-01	-3,49E+02
EN - REC	kg	0,00E+00	0,00E+00	0,00E+00
EE - E	MJ	0,00E+00	0,00E+00	0,00E+00
EE - T	MJ	0,00E+00	0,00E+00	0,00E+00

"REWORKED" HEAVY PLATE

Abb.	U.d.m.	A1-A3	C1+C4	D
GWP - t	kg CO₂ eq	2,336E+03	4,313E+01	-6,338E+02
GWP - fossil	kg CO₂ eq	2,332E+03	4,311E+01	-6,320E+02
GWP - biogenic	kg CO₂ eq	1,629E+00	1,175E-02	-1,171E+00
GWP - luluc	kg CO₂ eq	1,259E+00	6,331E-03	-4,972E-01
GWP - GHG	kg CO₂ eq	2,258E+03	4,260E+01	-6,106E+02
ODP	kg CFC-11 eq	1,478E-04	8,528E-06	-3,065E-05
РОСР	kg NMVOC eq	1,020E+01	3,672E-01	-2,809E+00
AP	mol H+ eq	1,019E+01	3,156E-01	-2,840E+00
EP - freshwater	kg P eq	1,078E+00	3,400E-03	-2,958E-01
EP - marine	kg N eq	2,481E+00	1,200E-01	-6,798E-01
EP - terrestrial	mol N eq	2,348E+01	1,312E+00	-6,452E+00
WDP	m³ depriv.	5,839E+02	2,788E+00	-1,562E+02
ADP - F	MJ	2,640E+04	6,271E+02	-6,580E+03
ADP - MM	kg Sb eq	2,673E-02	4,094E-05	-8,068E-03
PERE	MJ	2,52E+03	3,09E+01	-7,45E+02
PERM	MJ	0,00E+00	0,00E+00	0,00E+00
PERT	MJ	2,52E+03	3,09E+01	-7,45E+02
PENRE	MJ	3,13E+04	6,22E+02	-8,06E+03
PENRM	MJ	0,00E+00	0,00E+00	0,00E+00
PENRT	MJ	3,13E+04	6,22E+02	-8,06E+03
SM	kg	4,58E+02	1,32E-01	-1,16E+02
RSF	MJ	0,00E+00	0,00E+00	0,00E+00
NRSF	MJ	0,00E+00	0,00E+00	0,00E+00
FW	m³	1,98E+01	1,05E-01	-7,28E+00
HW	kg	1,342E+02	2,57E-01	-3,64E+01
NHW	kg	8,091E+02	1,25E+00	-2,56E+02
RW	kg	7,143E-01	3,93E-02	-2,01E-01
REUSE	kg	0,00E+00	0,00E+00	0,00E+00
RECYCLE	kg	5,76E+00	2,18E-01	-3,19E+02
EN - REC	kg	0,00E+00	0,00E+00	0,00E+00
EE - E	MJ	0,00E+00	0,00E+00	0,00E+00
EE - T	MJ	0,00E+00	0,00E+00	0,00E+00

[•]EPD[®]





Additional information

HEAVY PLATE

The most impacting element in the production of heavy plate is the slab entering the plant, whose construction and subsequent procurement account for approximately 92%. The processing of the rolling with the fourth rolling mill technology accounts for the remaining 8%, mainly due to the natural gas used during the hot process (4.9% of the impact).

"REWORKED" HEAVY PLATE

Analyzing the reworked heavy plate, sold after processing through specific treatments, it can be observed that the assumptions regarding the impact indicated above remain valid. Although the sheet metal marketed can undergo multiple processes, both heat treatment and mechanical treatment, the impact of the same is equal to about 5% for the heat treatment process while 1.2% for mechanical processes while the greater weight is due to the production of train plate.

SUSTAINABILITY

It should be noted that at the end of its useful life, the product is destined for recycling. In particular, the amount of steel destined for recycling is 88% in line with what is indicated in the "Special waste report" of ISPRA - No. 367/2022.

MANAGEMENT SYSTEM

With reference to the management systems used by the company, it is emphasized that the presence of an environmental management system (certified pursuant to UNI EN ISO 14001: 2015) and safety (certified pursuant to UNI ISO 45001: 2018) testify to the company's commitment to pursue the continuous improvement of its environmental and safety performance, for example by properly managing the hazardous substances, the waste produced by its business as well as maintaining the pollutants emitted into the atmosphere as well as water discharges. Within the environmental management system there is also a specific data management procedure for the study of the product life cycle. Year after year, the company plans new improvement objectives aimed at increasing its performance. The company has implemented an energy management system certified in accordance with the UNI CEI EN ISO 50001: 2018 standard to identify the most relevant plants in terms

The company has implemented an energy management system certified in accordance with the UNI CEI EN ISO 50001: 2018 standard to identify the most relevant plants in terms of energy as well as define opportunities for improvement in order to reduce the energy consumption determined by the carrying out its business.



References

General Programme Instructions of the International EPD® System. Version 3.01.

PCR 2019:14 - Version 1.11 "CONSTRUCTION PRODUCTS" - Date 2021-02-05;

Product Category Rules for Type III environmental product declaration of construction products to EN 15804:2012;

Ecoinvent database v.3.8 - Novembre 2021;

UNI EN ISO 14025: 2010 "Environmental labels and declarations - Type III environmental declarations - Principles and procedures";

UNI EN ISO 14040: 2021 "Environmental management - Life cycle assessment - Principles and framework";

UNI EN ISO 14044:2021 " Environmental management - Life cycle assessment - Requirements and guidelines";


UNI EN ISO 15804:2021 "Sustainability of buildings - Environmental product declarations - Development framework rules by product category";

European Residual Mixes 2021 Association of Issuing Bodies "European Residual Mixes - Results of the calculation of Residual Mixes for the calendar year 2021" - version 1.1, 2022-05-31;

CSIRO "Metal recycling: The need for a life cycle approach" - May 2013;

Environmental engineering "WASTE FROM CONSTRUCTION AND LCA DEMOLITION FROM THE DEMOLITION OF 51 RESIDENTIAL BUILDINGS" - Michele Paleari, Politecnico di Milano - 26-11-2015;

ISPRA " Special waste report" - n° 367/2022 - Ed. June 2022.





Via Enrico Fermi 33 San Giorgio di Nogaro (UD) - Italy Phone +39 0376 6851 info@marcegaglia.com www.marcegaglia.com

